

# Jersey Strong Plaza | Robbinsville, NJ Investment Offering 1140 Route 130 S, Robbinsville Twp, NJ 08691



#### **CONFIDENTIALITY & DISCLAIMER**

The information contained in the following Marketing Brochure is proprietary and strictly confidential. It is intended to be reviewed only by the party receiving it from RJBrunelli&Co and should not be made available to any other person or entity without the written consent of RJBrunelli&Co. This Marketing Brochure has been prepared to provide summary, unverified information to prospec-tive purchasers, and to establish only a preliminary level of interest in the subject property. The information contained herein is not a substitute for a thorough due diligence investigation. RJBrunelli&Co has not made any investigation, and makes no warranty or representation, with respect to the income or expenses for the subject property, the future projected financial performance of the property, the size and square footage of the property and improvements, the presence or absence of contaminating substances, PCB's or asbestos, the compliance with State and Federal regulations, the physical condition of the improvements thereon, or the financial condition or business prospects of any tenant, or any tenant's plans or intentions to continue its occupancy of the subject property. The information contained in this Marketing Brochure has been obtained from sources we believe to be reliable; however, RJBrunelli&Co has not verified, and will not verify, any of the information contained herein, nor has RJBrunelli&Co conducted any investigation regarding these matters and makes no warranty or representation whatsoever regarding the accuracy or completeness of the information provided. All potential buyers must take appropriate measures to verify all of the information set forth herein.

All property showings are by appointment only. Please consult your RJBrunelli&Co agent for more details.



#### **OFFER PROCEDURE**

An Investor will be selected based on the ability and willingness of the Investor to close the transaction swiftly. Investors are required to submit offers on a Letter of Intent (LOI). The Investor's ability to close the transaction will be evaluated using a number of factors including:

- 1. Available financial resources for the transaction.
- 2. Level of discretion to invest funds
- 3. Experience in closing similar transactions
- 4. Ability to source and place debt
- 5. Onsite visit and inspection before contract phase
- 6. Willingness to commit adequate resources necessary to close the transaction

Please Submit All Offers to:
Mario Brunelli
RJBrunelli&Company
400 Perrine Road
Suite 405
Old Bridge, NJ 08857
O: 732-721-5800
C: 786-570-9723

mbrunelli@rjbrunelli.com



<b>Investment Summary</b>	
Price:	\$8,977,400
NOI:	\$673,305
Cap Rate:	7.5%
GLA:	56,725
Year Built:	2007
Site Area:	5.24 AC



#### **Investment Highlights**

- 100% Leased
- 42,678 Sq. Ft. Jersey Strong Health Club
- Modern Mix of Medical/Health Tenants
- Power Centers Within Close Proximity
- Plenty of Parking

- High Average Household Income
- Strong Traffic Counts
- NNN Leases
- Large Pylon Sign
- High Visibility

Tennant	Square Footage	Rent Per Sq. Ft.	Annual Base Rent	Monthly Base Rent	Lease Commence	Lease End	Tax	Cam	Monthly Gross Rent
Jersey Strong	42,678	\$13.00	\$554,814	\$46,234	10/1/2019	10/01/2033	\$16,000	\$5,000	\$67,573
Bijou Hair Salon	1,406	\$17.50	\$24,605	\$2,050	11/1/2018	10/31/2023	\$410	\$410	\$2,870
Virtua Urgent Care	4,261	\$20.15	\$85,859	\$7,154	6/20/2016	631/2026	\$1,065	\$1,065	\$9,285
Dr Celeste (Dentist)	1,693	\$19.50	\$33,013	\$2,751	3/31/17	3/31/27	\$423	\$423	\$3,597
Allstate	1,620	\$18.00	\$29,160	\$2,430	2/1/2019	1/31/2024	\$405	\$405	\$3,240
Mossee Nail Salon	3,400	\$18.00	\$61,200	\$5,100	3/31/2019	3/31/2024	\$850	\$850	\$6,800
Bright Vision Optical	1,633	\$18.00	\$29,394	\$2,449	1/12/2020	1/31/2025	\$816	\$816	\$4,082
Total	56,725		\$818,045	\$68,170			\$19,970	\$8,970	\$97,447


















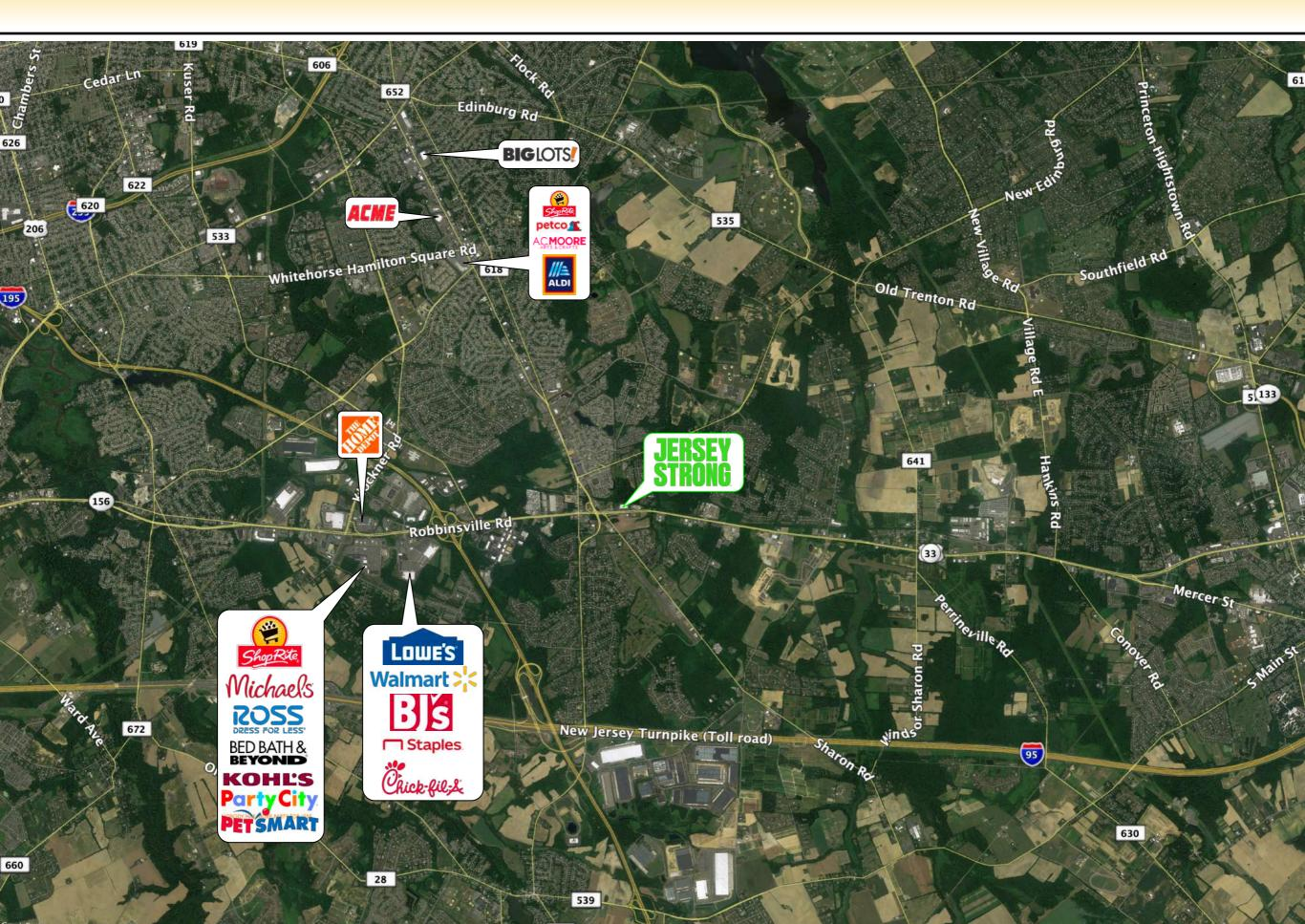


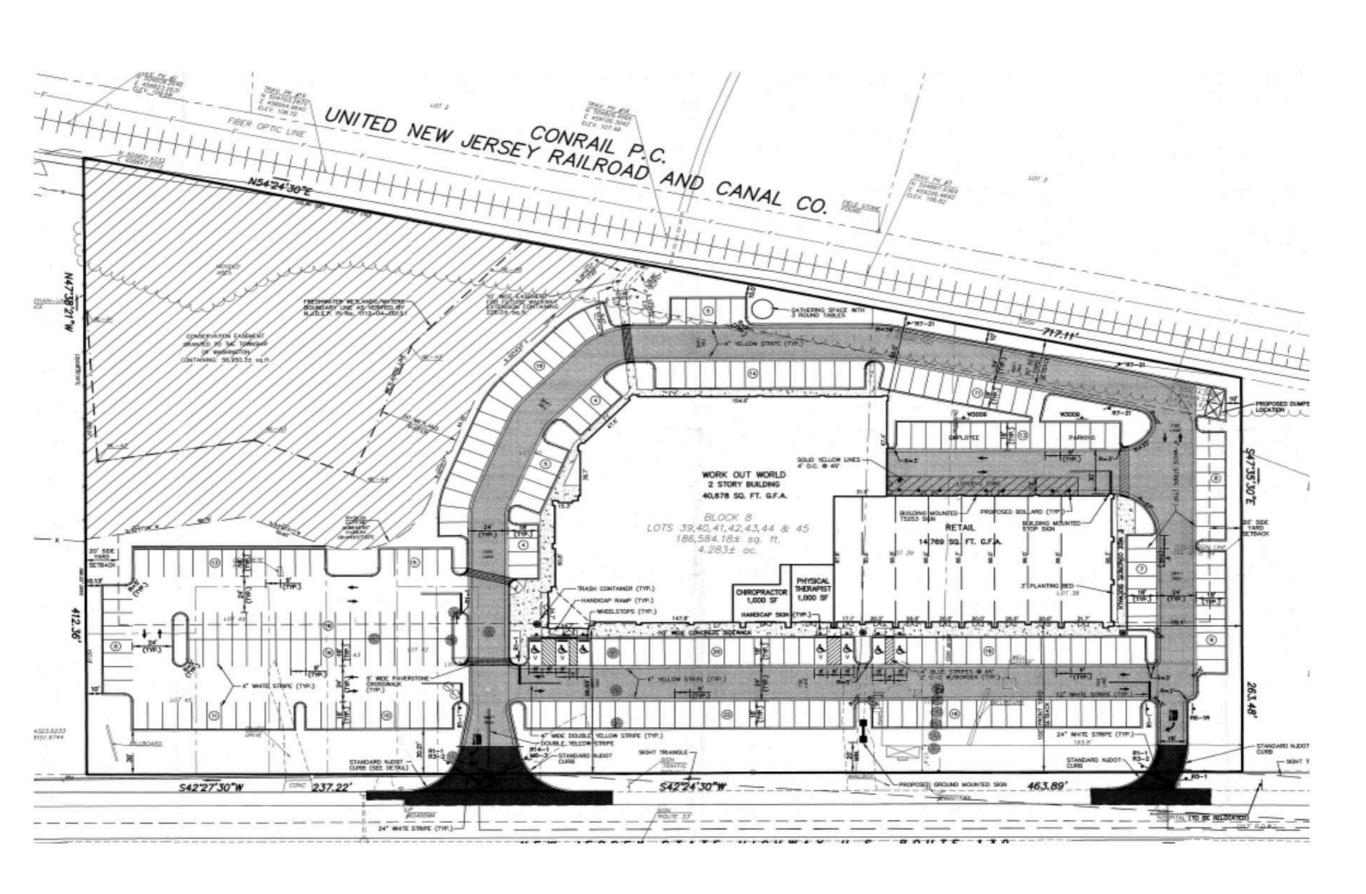














## Demographic and Income Profile

1140 US-130 S, Trenton, New Jersey, 08691

Drive Time: 10 minute radius

Prepared by Esri

Latitude: 40.21907

Longitude: -74.61741

Summary	Census 2010		2019		202
Population	81,121		82,559		83,44
Households	30,933		31,452		31,75
Families	22,184		22,559		22,77
Average Household Size	2.60		2.61		2.6
Owner Occupied Housing Units	25,928		25,611		26,17
Renter Occupied Housing Units	5,005		5,841		5,57
Median Age	42.4		44.5		44
Trends: 2019 - 2024 Annual Rate	Area		State		Nation
Population	0.21%		0.38%		0.77
Households	0.19%		0.34%		0.75
Families	0.19%		0.32%		0.68
Owner HHs	0.44%		0.60%		0.92
Median Household Income	1.87%		2.27%		2.70
		2019		2024	
Households by Income		Number	Percent	Number	Perce
<\$15,000		1,080	3.4%	947	3.0
\$15,000 - \$24,999		1,439	4.6%	1,237	3.9
\$25,000 - \$34,999		1,699	5.4%	1,429	4.5
\$35,000 - \$49,999		2,890	9.2%	2,508	7.9
\$50,000 - \$74,999		4,176	13.3%	3,688	11.6
\$75,000 - \$99,999		3,904	12.4%	3,674	11.6
\$100,000 - \$149,999		6,830	21.7%	6,998	22.0
\$150,000 - \$199,999		3,808	12.1%	4,328	13.6
\$200,000+		5,625	17.9%	6,941	21.9
		\$102,533		\$112,503	
Median Household Income		4102,333		T/	
Median Household Income Average Household Income		\$133,406		\$152,407	



## Demographic and Income Profile

1140 US-130 S, Trenton, New Jersey, 08691

Drive Time: 15 minute radius

Prepared by Esri

Latitude: 40.21907 Longitude: -74.61741

Summary	Census 2010		2019		20
Population	214,764		221,535		224,2
Households	77,916		79,783		80,6
Families	54,128		55,395		56,
Average Household Size	2.67		2.69		2
Owner Occupied Housing Units	54,960		53,464		55,
Renter Occupied Housing Units	22,956		26,318		25,
Median Age	38.2		39.7		4
Trends: 2019 - 2024 Annual Rate	Area		State		Natio
Population	0.25%		0.38%		0.7
Households	0.22%		0.34%		0.7
Families	0.22%		0.32%		0.6
Owner HHs	0.59%		0.60%		0.9
Median Household Income	2.62%		2.27%		2.7
		20	19	20	024
Households by Income		Number	Percent	Number	Per
<\$15,000		6,137	7.7%	5,416	6
\$15,000 - \$24,999		4,673	5.9%	4,166	5
\$25,000 - \$34,999		5,509	6.9%	4,836	6
\$35,000 - \$49,999		8,231	10.3%	7,392	9
\$50,000 - \$74,999		12,295	15.4%	11,324	14
\$75,000 - \$99,999		9,655	12.1%	9,465	11
\$100, <mark>000 - \$149,999</mark>		14,242	17.9%	15,160	18
\$150,000 - \$199,999		7,514	9.4%	8,732	10.
\$200,000+		11,527	14.4%	14,162	17
Median Household Income		\$81,500		\$92,763	
1E 1701 1 1202021		411F 700		+422 222	
Average Household Income		\$115,798		\$132,229	



# **est** Demographic and Income Profile

1140 US-130 S, Trenton, New Jersey, 08691

Drive Time: 20 minute radius

Prepared by Esri

Latitude: 40.21907 Longitude: -74.61741

Summary	Census 2010		2019		202
Population	377,291		390,114		396,03
Households	138,596		142,471		144,45
Families	94,963		97,655		99,05
Average Household Size	2.63		2.65		2.6
Owner Occupied Housing Units	94,809		92,768		95,77
Renter Occupied Housing Units	43,787		49,702		48,68
Median Age	38.5		40.1		40.
rends: 2019 - 2024 Annual Rate	Area		State		Nationa
Population	0.30%		0.38%		0.779
Households	0.28%		0.34%		0.759
Families	0.29%		0.32%		0.689
Owner HHs	0.64%		0.60%		0.929
Median Household Income	2.59%		2.27%		2.70
		2019		2024	
louseholds by Income		Number	Percent	Number	Percer
<\$15,000		12,953	9.1%	11,476	7.9
\$15,000 - \$24,999		8,581	6.0%	7,621	5.3
\$25,000 - \$34,999		9,845	6.9%	8,674	6.0
\$35,000 - \$49,999		14,026	9.8%	12,750	8.8
\$50,000 - \$74,999		21,545	15.1%	20,181	14.0
\$75,000 - \$99,999		16,613	11.7%	16,388	11.3
\$100,000 - \$149,999		24,877	17.5%	26,525	18.4
\$150,000 - \$199,999		13,242	9.3%	15,340	10.6
\$200,000+		20,789	14.6%	25,499	17.7
		\$80,249		\$91,202	
Median Household Income		400/213			
Median Household Income Average Household Income		\$115,344		\$131,688	

#### Mario Brunelli mbrunelli@rjbrunelli.com

O: 732-721-5800

C: 786-570-9723

#### 400 Perrine Road Suite 405 Old Bridge, NJ 08857



